FICIL HIGH COUNCIL 2022

Kaspars ROŽKALNS Director General

09.09.2022

ELIAA



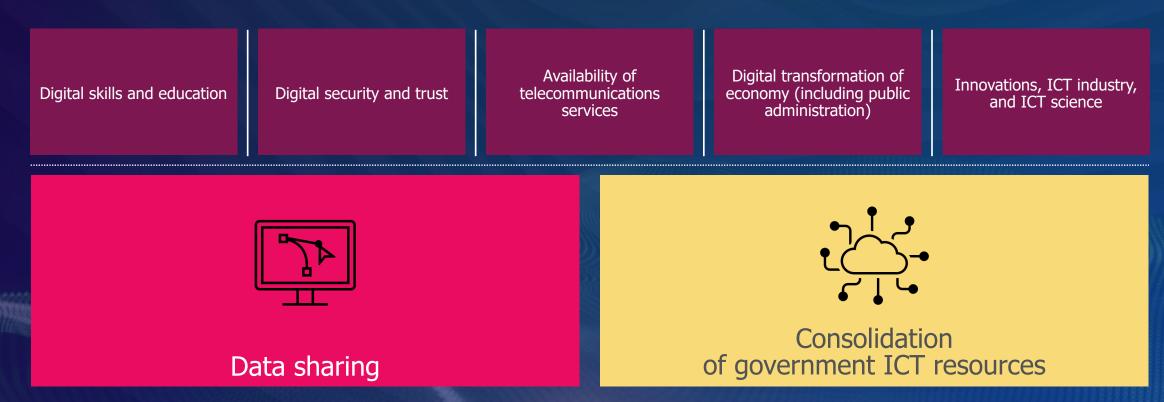
Energy independence and transition to RES



Law chang promote	evelopment of onal wind farms	ELWIND
Nuclear er	Support	Monitoring

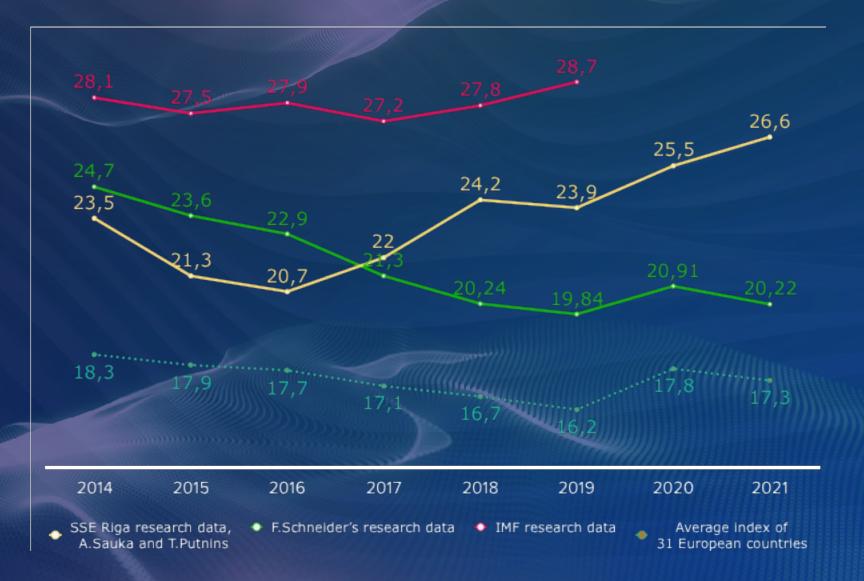
Source: Ministry of Economics

Digital transformation



Source: Ministry of Environmental Protection and Regional Development

The shadow economy



Source: Ministry of Finance

LIAA_2022

Action Plan to Reduce Shadow Economy 2021/2022

- Developed in cooperation with the sectoral ministries and experts of national economic sectors
- The priority –reducing the payment of the "Envelope wages"
- New tax control framework to reduce the risk of "Envelope wages"
- Taxpayer rating system to improve enterprises' tax compliance
- State Research Programme

5 action lines with 43 measures							
1. Action line	2. Action line	3. Action line	4. Action line	5. Action line			
Unregistered economic activity	Undeclared employment and unreported wages	Unrecorded transactions and illegal movement of goods	Unrecorded and unchecked cash movements	Promotion of tax payment			

Source: Ministry of Finance

(0) {0}

The priority for the next period of the Action Plan



The scientific policy recommendations will be evaluated



Cooperation to identify measures to reduce the risk of the shadow economy



Improving the business environment



The Ministry of Finance – coordinator

Source: Ministry of Finance

Reducing the tax burden on labour

					1	
	2018	2019	2020	2021	20	22
Mandatory state social insurance contributions (MSSIC)						
General rate, incl:	35.09%	35.09%	35.09%		34.0	9%
An employer rate,	24.09%	24.09%	24.09%	23.59%	23.5	9%
An employee rate	11%	11%	11%	10.5%	10.5	5%
MSSIC max object, <i>euro</i> per year	55 000	62 800	62 800	62 800	78 1	100
Solidarity tax						
Tax rate	35,09%	25,5%	26%		25	%
For income exceeding (<i>euro</i> per year)	55 000	62 800	62 800	62 800	78 100	
Personal income tax (PIT)						
Tax rate:						
- Income up to 20 004 <i>euro</i> per year	20%	20%	20%	20%	20	%
- Income from 20 004 to 78 100 <i>euro</i> per year	23%	23%	23%	23%	23	%
- Income over 78 100 <i>euro</i> per year	31.4%	31.4%	31.4%	31%	31	%
Non-taxable minimum (NTM):	220000					
- max NTM, <i>euro</i> per month	200	230	300	300	350	500
- Income up to which the maximum NTM is applied, euro per month	440	440	500	500	500	500
- Income above which the NTM is not applied, euro per month	1 000	1 100	1 200	1 800	1 800	1 800
A relief for a dependent person, <i>euro</i> per month	200	230	250	250	250	250
Non-taxable minimum of a pensioner, euro per month	250	270	300	330	350	500

Source: Ministry of Finance

Human capital

Management of Adult Education

Motivation of Employers Training allocated based on Quality Data

Source: Ministry of Education and Science

Digital skills are available to everyone, also outside of formal education system

Higher Education and Research

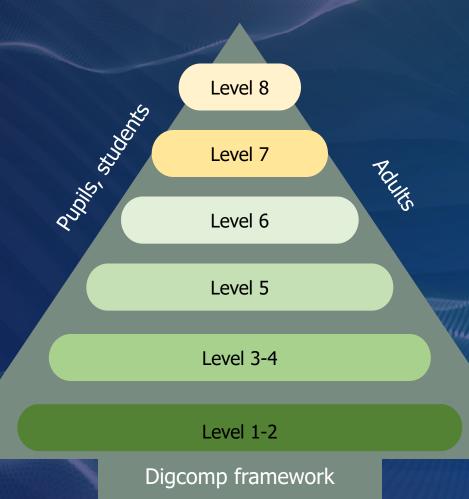
Highly specialised knowledge in all DigComp Competencies is available at master and doctoral programmes

Higher Education

Short vocational higher education programmes and bachelor's programmes provide medium and high-level skills for all DigComp Competencies

General and Vocational Education

General education also provides a mediumlevel digital skills acquisition in all DigComp Competencies



Training for ICT and high-tech professionals

- Acquisition of high-level digital skills in language, quantum technologies and highperformance computing (RRF measure);
- High-level digital skills acquisition (EU funds funding)

ICT skills for sectoral development

- Digital skills needed for work (MoE (for businesses), SIDA (for individuals), RRF and ESF programmes)
- Development of a self-guided ICT training approach (RRF measure)

Basic skills and skills in adults

- Digital Self-Service Skills (MEPRD)
- Basic digital skills programmes for the unemployed and employed (SEA, SIDA)

DIGITAL SKILLS DEVELOPMENT GOALS AND INVESTMENTS 2021-2027

More strategic profiling and stronger monitoring of quality and results

Access to global knowledge, their localisation

Skills management platform, common communication

Focus of adult learning on the needs of economic development

Job skills < 550 th people 111.8 MEUR

Digital base skills < 378 th Citizens 59.3 MEUR

Digital skills of public administration < 100 th people – 8.25 MEUR

High-level digital skills < 20 th ICT specialists – 48.6 MEUR

Bridging the digital divide < students form social risk groups, educational institutions – 15 MEUR

Fast gains

Programs for teachers, Higher education

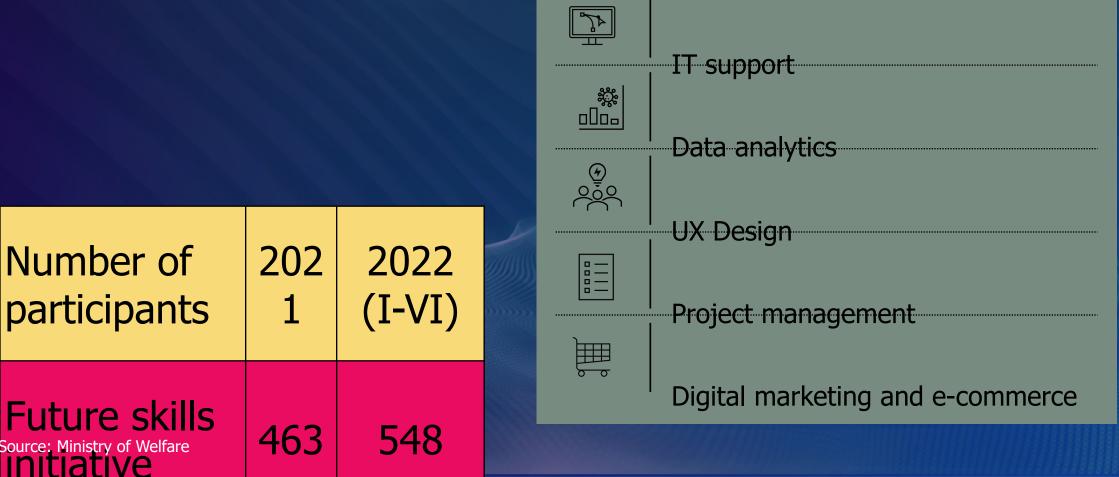
- Harward CS 50 course pilot
- Buffalo University training of 60 professionals
- Digital skills for higher education (non-majors)
- Specialised programme for HCP, languages and quantum technologies
- Oxford university design and technology course for teachers

FUTURE SKILLS INITIATIVE

Number of

Source: Ministry of Welfare



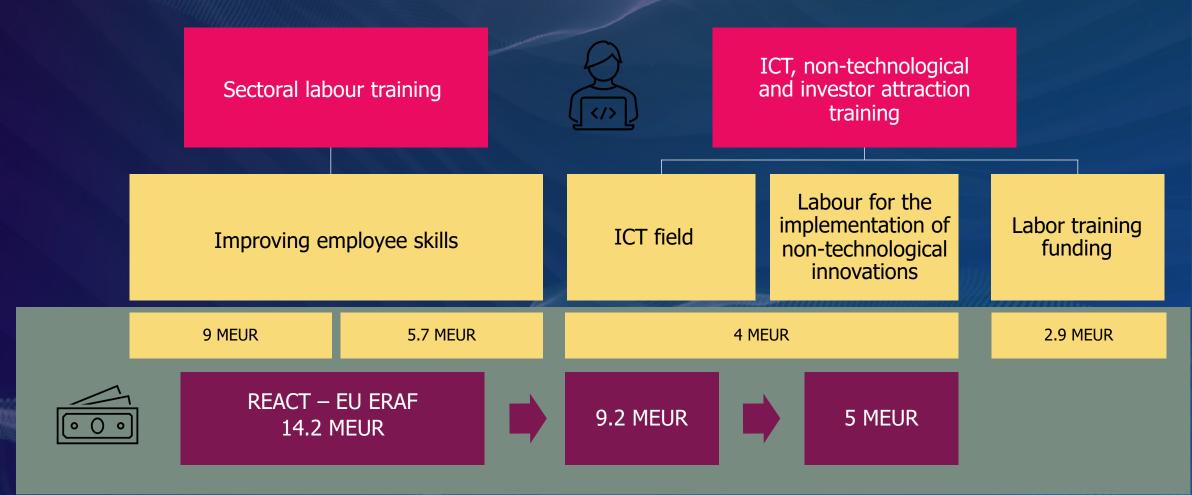


Labour issues

	Requalification	Support for regional mobility				
	Business administration Computer science Data science Information technology Language learning		2021	2022	+/-	
		Involvement	213	600	182%	
		Funding	73 793	236 572	221%	

Source: Ministry of Welfare

Training programs for enterprises employees



Source: Ministry of Economics

Strengthening judicial efficiency and investment protection

Economic Affairs Court

e-Case

Strengthening the competence of law enforcement authorities

Improvement of the regulation of Commercial Law

Improvement of the insolvency process

Source: Ministry of Justice



Source: Ministry of Justice



Welcome to join a discussion

and the second s